Winter grazing by the Norwegian lemming (*Lemmus lemmus*) at Kilpisjärvi (NW Finnish Lapland) during a moderate population peak

Risto Virtanen¹, Juha Parviainen¹ & Heikki Henttonen²

¹⁾ Department of Biology, University of Oulu, P.O. Box 3000, FIN-90014 University of Oulu, Finland (e-mail: risto.virtanen@oulu.fi)

²⁾ Vantaa Research Center, Finnish Forest Research Institute, P.O. Box 18, FIN-01301 Vantaa, Finland (e-mail: heikki.henttonen@metla.fi)

Received 9 January 2002, accepted 19 January 2002

Virtanen, R., Parviainen, J. & Henttonen, H. 2002: Winter grazing by the Norwegian lemming (*Lemmus lemmus*) at Kilpisjärvi (NW Finnish Lapland) during a moderate population peak. — *Ann. Zool. Fennici* 39: 335–341.

Winter grazing of the Norwegian lemming (*Lemmus lemmus*) was studied at Kilpisjärvi at the edge of the Scandinavian mountain chain during a moderate population peak and the year after. Signs of lemming grazing were recorded soon after snow melted along elevational and topographic gradients on three mountains. On all mountains in both winters, grazing peaked at the lower part of the alpine zone and then declined both in the forest zone and on the highest summits. Grazing was most intense in snow-protected depressions and slopes, whereas hillocks with thin snow were very little grazed. In the first winter, grazing was most intense in the mountains juxtaposed to the Scandes. In the following winter, grazing had clearly declined on these mountains, but remained unchanged at the most distant mountain from the Scandes. Topography and snow conditions played a key role for over-wintering of lemmings, but no clear link between annual variation in snow conditions and grazing patterns could be detected. The spatio-temporal pattern of lemming grazing conformed to a travelling wave type population dynamics.

Introduction

Population fluctuations are characteristic for the Norwegian lemming, *Lemmus lemmus*, in northern Fennoscandia. In the alpine zone, low amplitude fluctuations occur synchronously with other microtine rodents (Virtanen *et al.* 1997, Ekerholm *et al.* 2001), but large-scale population outbreaks are infrequent, and the onset of migratory periods seems to occur at 25–35 year intervals (Kalela 1961, Henttonen & Kaikusalo 1993). During peak years lemmings devastate vegetation (Kalela 1961, 1971, Kalela & Koponen 1971, Oksanen & Oksanen 1981,

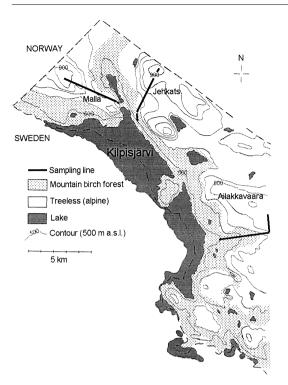


Fig. 1. A map of the study area in NW Finland. The sampling was carried out from highest parts of each mountain along sampling lines towards lowland areas.

Eurola *et al.* 1984, Moen *et al.* 1993), but even at low densities the Norwegian lemmings have a strong impact on vegetation structure and biomass in mountain snowbed habitats (Virtanen *et al.* 1997, Virtanen 2000).

According to Kalela (1961, 1971) winter grazing of Norway lemmings in mountain habitats depends on snow conditions, with grazing being most intense in the sites with deep snow. His studies also showed that lemmings over-winter mainly in areas above the treeline. However, the sampling schemes used by Kalela (1961, 1971) provide only limited documentation of the spatio-temporal pattern of lemming's winter grazing. Snow conditions, both snow depth and spatial distribution, are decisive for the availability of winter food resources (Henttonen & Kaikusalo 1993, Reid & Krebs 1996), and lemming winter breeding succeeds only when snow cover is deep enough (Kaikusalo & Tast 1984). Depending on snow fall and wind conditions, there can be drastic differences in the

spatial distribution of snow cover among years. Moreover, occasional warm spells (especially in the early winter) may result in an ice layer on the ground, which prevents access by lemmings to ground layer bryophytes.

In 1997–1999, the population of the Norwegian lemmings reached a moderate peak at the Kilpisjärvi region (H. Henttonen & J. Niemimaa, unpubl.). We analysed the winter grazing patterns of lemmings in 1998 and 1999 to study the use of winter habitats in relation to the advance of the lemming peak (west-east), in relation to elevational zones (forest-middle oroarctic), and in relation to topography (hillock-slope-depression). We also studied how the variable snow conditions in these years affected the grazing patterns, because this modest population peak of lemmings did not advance farther to Lapland. Our hypothesis was that the snow conditions in winters 1997-1999 were unfavourable to lemmings and this could be reflected in the grazing patterns.

Material and methods

Sampling along elevational gradients

The data were collected soon after snow melt in June 1998 and 1999 from three mountains near Kilpisjärvi (Mt. Malla, Mt. Jehkats, and Mt. Ailakkavaara) (Fig. 1). In each area the sampling was started from the highest parts of the mountain. At intervals of 30 m, a metal quadrat (20 \times 20 cm) was thrown and let fall into random place. In each quadrat, the percentage of grazed or destructed vegetation (moss vegetation consumed, dwarf shrubs or graminoids cut) was estimated. In addition, topography (hillock, slope, depression or level ground) of the quadrat site was recorded. The total elevational range sampled for Mt. Malla was 480-920 m, for Mt. Jehkats 500-960 m, and for Mt. Ailakkavaara 480-920. However, for Mt. Ailakkavaara, the range in 1998 was 480-840 m. These gradients comprise following elevational zones: 480-600 m the northern oroboreal and forested parts of the orohemiarctic zone (mountain birch zone), 600-800 m the lower oroarctic (including treeless orohemiarctic heaths) zone, 800-960 m

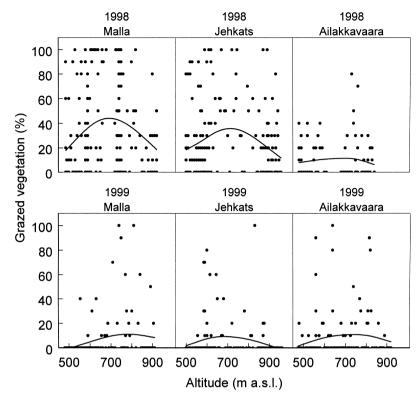


Fig. 2. Percentage of vegetation grazed by the Norwegian lemming on three mountains in relation to altitude during 1997–1998 and 1998–1999. The fitted lines after cubic spline smoothing.

the middle oroarctic zone (Oksanen & Virtanen 1995). The habitats sampled represent dwarf shrub heaths, alpine grasslands and heath forest types and snowbeds. Wet habitats, such as mires, and meadows, i.e. preferred habitats of the root vole (*Microtus oeconomus*), were discarded. The quadrats that fell onto stones or boulders were also omitted from the analysis. It should be emphasised that the grazing signs and especially faeces of lemmings cannot be confused with those of other rodents in the area.

Statistical analyses

The amount of lemming grazing was measured as % of vegetation grazed in small quadrats. In practice, these % values were classes ranging at 5% intervals between 0% and 100%. A large proportion of quadrats had no grazing resulting in a high proportion of zeroes in the data. Therefore, an assumption of normally distributed errors was not met, and instead, in the modelling Poisson error structure was used. Generalised additive models (Hastie & Tibshirani 1990) were employed to examine the variation in grazing intensity along elevational gradients. In these models run by S-plus (S-PLUS 2000), spline smoothers with three degrees of freedom were used. A model with variables and their interactions was constructed and then the significance of terms was tested by deletion (Ftests). Another model was constructed to test the grazing pattern in relation to topography. In this analysis, the factor 'altitudinal zones' (forest, lower oroarctic, middle oroarctic) replaced 'altitude'. The response variables were overdispersed (McCullagh & Nelder 1989) and thus corrected dispersion parameters were used. The significance of the explanatory variables and their interactions was tested as above.

Results

The amount of grazing in relation to mountain region, altitude, and topography in the two consecutive winters is shown in Fig. 2. The model for % grazed vegetation as response variable contained the following explanatory variables: spline(altitude) + region + year + spline(altitude) \times year + spline(altitude) \times region + region \times year. The null deviance of the response variable was 36723 (df = 955), and the residual deviance after fitting the model with all significant terms was 26 608 (df = 946). Significant region × year term ($F_{2.948} = 9.9, p = 0.00005$) suggested marked differences in grazing between years and regions. In winter 1997-1998, grazing was intense on Mts. Malla and Jehkats but low on Mt. Ailakkavaara. On Mts. Malla and Jehkats grazing clearly was less intense in 1998-1999 than in the previous winter, whereas on Mt. Ailakkavaara grazing remained at the same level in 1998–1999 (Fig. 2).

As shown by the hump-curved trend-lines, grazing intensity varied clearly in relation to altitude. The trend-lines conformed to a unimodal pattern with greatest grazing intensity in the lower oroarctic zone (ca. 600–750 m a.s.l.) and less intense in the high altitudes (> 800 m) and in the low altitudes (< 600 m). The altitudinal trends of grazing were more or less similar for winters 1997–1998 and 1998–1999 (spline(altitude) × year, $F_{1.945} = 3.3$, p = 0.07), and for the mountains (spline(altitude) × region, $F_{1.946} = 0.5$, p = 0.59).

The variation in grazing in relation to topography is summarised in Fig. 3. The initial model contained the following explanatory terms: altitude zone + region + year + topography + topography × year + topography × altitude zone + topography × region. The main trends in grazing were similar in all altitudinal zones (topography × altitude zone, $F_{6,932} = 1.9$, p = 0.07) and on all mountains (topography × region, $F_{6,938} = 1.4$, p = 0.22). A significant interaction suggested that grazing in relation to topography was not uniform in both winters (year × topography, $F_{3,944} = 3.2$, p = 0.02). This interaction reflected the overall decline of grazing from winter 1997–1998 to 1998–1999 (Fig. 3).

Discussion

Winter grazing by lemmings in relation to elevation showed a regular unimodal pattern with the peak at altitudes of 650-750 m, in a relatively narrow zone above the timberline. The detected elevational pattern is compatible with Kalela's (1961, 1971) studies showing that in winter Norway lemmings clearly prefer areas above the tree-line (see also Kalela & Koponen 1971). The preference of these areas has been attributed to the presence of deep snow patches and the higher availability of winter food, especially mosses (Kalela 1971). Less intense grazing in low altitudes show that relatively few lemmings over-winter at the level of mountain birch forests. Both suboptimal snow conditions and food availability (Kalela 1961, 1971), and/or predation risk is higher at lower elevations (Oksanen 1993, Henttonen & Kaikusalo 1993, Steen et al. 1997, C. Gower & H. Henttonen unpubl., H. Henttonen & J. Niemimaa unpubl.) may account for the reduced winter grazing at low altitudes. Less intense grazing at the highest altitudes is probably caused by lower average snow depth, lack of snowbeds (snow accumulation sites) and discontinuous plant cover (Eurola et al. 1986).

Lemming grazing showed a clear pattern in relation to topographic positions in areas above the tree-line. In agreement with Kalela (1961, 1971), Henttonen and Järvinen (1981), Oksanen and Oksanen (1981), Eurola et al. (1984), grazing was most intense in snow protected depressions and sheltered slopes. In depressions bryophytedominated (e.g., Polytrichum spp.) snowbeds and in sheltered slopes Vaccinium myrtillus heaths with bryophyte-rich ground layer prevail. On sites with shallow snow cover, supporting mainly lichen-rich dwarf shrubs heaths, the frequency of winter grazing was much lower than on snow protected sites. An exception was Mt. Malla where some grazing occurred on hillocks during winter 1997-1998. It is possible that the overall snow conditions in this region (the area close to high Norwegian mountains) were favourable even on elevated hillocks.

Contrary to our expectations, grazing pattern in relation to topography was fairly similar during the two winters. In winter 1997–1998 snow cover was shallow, only 20 cm, until the end of January. Indeed, during an exceptional warm spell in January (up to 7 °C) snow even melted a bit in places. As a result, ice layers were formed in depressions particularly in areas

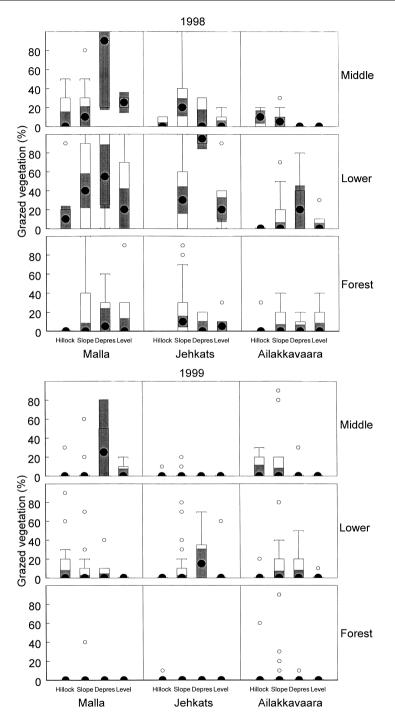


Fig. 3. Vegetation grazed by the Norwegian lemming at different topographic positions during winters 1997–1998 (above) and 1998–1999 (below) in forest (mountain birch) zone, lower oroarctic zone and middle oroarctic zone (Depres = depression). In the plots the median, the upper and lower quartiles, the extent of data points beyond the quartiles (fences), the outliers (open circles). The grey shadings indicate the 95% confidence interval of the median values. Owing to the sampling method used the number of samples (N) in each case varied between 2–59 being typically 11–29 in the data from the lower oroarctic zone.

above the treeline. These ice layers were still visible at time of snowmelt in June 1998, and they had presumably affected the build up of tunnels by lemmings (own observations). However, no systematic deviations in grazing among the topographic levels, and between the two winters, were seen. This suggests that annual variations are not necessarily reflected in the topographic pattern of winter grazing of lemmings. Nevertheless, we maintain that snow conditions may strongly affect the availability of winter food and hence winter survival (Henttonen et al. 1983). According to Henttonen and Kaikusalo (1993), the unpredictable snow conditions and small snowbed areas in the subcontinental areas of northern Fennoscandia limit lemming densities in comparison to the high mountains of Norway and Sweden where snow cover is more predictable and the coverage of snowbed areas in the landscape is much larger.

Food resources have been hypothesised to be crucial for the population dynamics of Lemmus in tundra and alpine habitats (Tihomirov 1959, Batzli et al. 1980, Kalela & Koponen 1971, Oksanen et al. 1981, Stenseth & Ims 1993, Henttonen & Kaikusalo 1993, Krebs et al. 1995, Turchin et al. 2000). Grazing was intense particularly in the westernmost area, with 40%-50% of vegetation grazed. This suggests that winter food resources were considerably consumed during this low to moderate peak. It remains unclear, however, whether these levels of consumption led to food limitation during the lemming peak. To resolve this would require detailed quantitative studies on the temporal and spatial patterns of the availability and use of winter resources.

The temporal patterns in winter grazing were consistent with the geographic trend in lemming dynamics in 1997–1999 (H. Henttonen & J. Niemimaa unpubl.). Lemming populations had increased first in the mountain areas of Norway and Sweden immediately W and NW of our study area. Correspondingly, winter grazing in 1997–1998 was most intense in the NW part of our study region on Mt. Malla and Mt. Jehkats, but not as intense on Mt. Ailakkavaara. During the winter 1998–1999, there was much less grazing than in the previous winter, particularly in the mountain birch forest zone. The decline of grazing intensity reflects clearly the decline of lemming populations by winter 1998–1999. On Mt. Ailakkavaara, however, no clear reduction in grazing took place between the two winters. As with the trapping data of H. Henttonen and J. Niemimaa (unpubl.), the signs of winter grazing show that the lemming peak advanced and declined in a wave-like manner and may thus reflect a "travelling-wave" (Ranta et al. 1997, Ranta & Kaitala 1997, Blasius et al. 1999) of lemming population dynamics. During the great migratory of years the lemming distribution can spread 200 km into the taiga (Henttonen & Kaikusalo 1993), but in 1997-1998 the advance of the peak was depressed, and the travelling-wave covered only some tens of kilometres (H. Henttonen & J. Niemimaa unpubl.).

Acknowledgements

The Kilpisjärvi Biological Station and Finnish Forest Research Institute provided lodging during the fieldwork. Britta Wiltafky helped in the field. J. Merilä, L. Oksanen, P. Starks, H. Väre and an anonymous referee suggested some useful amendments to the text. The research was financially supported by grants through the Oskar Öflunds Stiftelse and the Research Council for Natural Resources and Environment of Finland (grant number 62019).

References

- Batzli, G. O., White, R. G., MacLean, S. F. Jr., Pitelka, F. A. & Collier, B. D. 1980: The herbivore-based trophic system. — In: Brown, J., Miller, P. C., Tieszen, L. L. & Bunnel, F. L. (eds), An arctic ecosystem. The coastal tundra at Barrow, Alaska: 335–410. Hutchinson & Ross Inc., Stroudsberg, Dowden.
- Blasius, B., Huppert, A. & Stone, L. 1999: Complex dynamics and phase syncronization in spatially extended ecological systems. — *Nature* 399: 354–359.
- Ekerholm, P., Oksanen, L. & Oksanen, T. 2001: Longterm dynamics of voles and lemmings at the timberline and above the willow limit as a test of hypotheses on trophic interactions. — *Ecography* 24: 555–568.
- Eurola, S., Kyllönen, H. & Laine, K. 1984: Plant production and its relation to climatic conditions and small rodent density in Kilpisjärvi region (69°05 N, 20°40 E), Finnish Lapland. — In: Merritt, J. F. (ed.), *Winter ecology of small mammals*: 121–130. Carnegie Mus. Nat. Hist., Pittsburgh.
- Eurola, S., Kyllönen, H. & Laine, K. 1986: The nature of the fjeld Jehkats (Kilpisjärvi, NW Lapland, 69°01'N and 20°50'E). I. The temperature, snow and soil con-

ditions. — *Kilpisjärvi Notes* 9: 7–12. [In Finnish with English summary].

- Hastie T. J. & Tibshirani R. J. 1990: Generalized additive models. — Chapman & Hall, London. 335 pp.
- Henttonen, H. & Järvinen, A. 1981: Lemmings in 1978 at Kilpisjärvi: population characteristics of a small peak. *— Mem. Soc. Fauna Flora Fennica* 57: 25–30.
- Henttonen, H. & Kaikusalo, A. 1993: Lemming movements. — In: Stenseth, N. Chr. & Ims, R. A. (eds.), *The biology of lemmings*: 157–186. Academic Press, London.
- Henttonen, H., Kaikusalo, A., Laine, K. & Tast, J. 1983: Food resources and the wintering of cyclic microtine rodents. — *Oulanka Reports* 4: 75–78. [In Finnish with English summary].
- Henttonen, H., Oksanen, T., Jortikka, A. & Haukisalmi, V. 1987: How much do weasels shape microtine cycles in the northern Fennoscandian taiga? — *Oikos* 50: 353–365.
- Henttonen, H., Tast, J., Viitala, J. & Kaikusalo, A. 1984: Ecology of cyclic rodents in northern Finland. – *Mem. Soc. Fauna Flora Fennica* 60: 84–92.
- Kaikusalo, A. & Tast, J. 1984: Winter breeding of microtine rodents at Kilpisjärvi, Finnish Lapland. — In: Merritt, J. F. (ed.), *Winter ecology of small mammals*: 243–252. Carnegie Mus. Nat. Hist., Pittsburgh.
- Kalela, O. 1961: Seasonal change of habitat in the Norwegian lemming, *Lemmus lemmus* (L.). – Ann. Acad. Scient. Fenn., Ser. A, IV Biol. 55: 1–72.
- Kalela, O. 1971: Seasonal differences in habitats of the Norwegian lemming, *Lemmus lemmus* (L.) in 1959 and 1960 at Kilpisjärvi, Finnish Lapland. – Ann. Acad. Scient. Fenn., Ser. A, IV Biol. 178: 1–22.
- Kalela, O. & Koponen, T. 1971: Food consumption and movements of the Norwegian lemming in areas characterized by isolated fells. — Ann. Zool. Fennici 8: 80–84.
- Krebs, C. J., Boonstra, R. & Kenney, A. J. 1995: Population dynamics of the collared lemming and the tundra vole at Pearce Point, Northwest Territories, Canada. — *Oecologia* 103: 481–489.
- Kyllönen, H. 1988: Alpine and subalpine vegetation at Kilpisjärvi, Finnish-Lapland: Distribution of biomass and net production and annual variations in biomass. — Acta Univ. Oul. A 202: 1–78.
- Moen, J., Lundberg, P. A. & Oksanen, L. 1993: Lemming grazing on snowbed vegetation during a population peak, northern Norway. — Arct. Alp. Res. 25: 130–135.
- Oksanen, L., Fretwell, S. D., Arruda, J. & Niemelä, P. 1981: Exploitation ecosystems in gradients of primary productivity. — Am. Nat. 118: 240–261.
- Oksanen, L. & Oksanen, T. 1981: Lemmings (Lemmus lemmus) and grey-sided voles (Clethrionomys rufocanus) in interaction with their resources and predators on Finnmarksvidda, northern Norway. — Rep. Kevo

Subarctic Res. Stat. 17: 7–31.

- Oksanen, L. & Oksanen, T. 1992: Long-term microtine dynamics in north Fennoscandian tundra: the vole cycle and the lemming chaos. — *Ecography* 15: 226–236.
- Oksanen, L. & Virtanen, R. 1995: Topographic, altitudinal and regional patterns in continental and suboceanic heath vegetation of northern Fennoscandia. — Acta Bot. Fennica 153: 1–80.
- Oksanen, T. 1993: Does predation prevent Norwegian lemmings from establishing permanent populations in lowland forests? — In: Stenseth, N. Chr. & Ims, R. A. (eds.), *The biology of lemmings*: 425–437. Academic Press, London.
- Oksanen, T., Oksanen L., Schneider, M. & Aunapuu, M. 2001: Regulation, cycles and stability in northern carnivore–herbivore systems: back to first principles. — Oikos 94: 101–117.
- Ranta, E. & Kaitala, V. 1997: Travelling waves in vole population dynamics. — *Nature* 390: 456.
- Ranta, E., Kaitala, V. & Lundberg, P. 1997: Spatial dimension in population fluctuations. — *Science* 278: 1621–1623.
- Reid, D. G. & Krebs, C. J. 1996: Limitations to collared lemming population growth in winter. — *Can. J. Zool.* 74: 1284–1291.
- S-PLUS 2000: *Guide to statistics, volume 1.* Data Analysis Products Division, MathSoft, Seattle. 638 pp.
- Steen, H., Holst, J. C., Solhøy, T., Bjerga, M., Klaussen, E., Prestegard, I., Sundt, R. C. & Johannesen, O. 1997: Mortality of lemmings, *Lemmus lemmus*, at peak density in a mountainous area of Norway. — J. Zool. (London) 243: 831–835.
- Stenseth, N. C. & Ims, R. A. 1993: Population dynamics of lemmings: temporal and spatial variation — an introduction. — In: Stenseth, N. Chr. & Ims, R. A. (eds.), *The biology of lemmings*: 61–96. Academic Press, London.
- Tast, J. 1991: Will the Norwegian lemming become endangered if climate becomes warmer? — Arct. Alp. Res. 23: 53–60.
- Tihomirov, B. A. [Тихомиров, Б. А.] 1959: [Relationship of the animal world and the plant cover of the tundra]. — Publ. Akad. Nauk, Bot. Inst. 'Komarkova', Moscow. [In Russian].
- Turchin, P., Oksanen, L., Ekerholm, P., Oksanen, T. & Henttonen, H. 2000: Are lemmings prey or predators? — Nature 405: 562–565.
- Virtanen, R. 2000: Effects of grazing on above-ground biomass on a mountain snowbed, NW Finland. — *Oikos* 90: 295–300.
- Virtanen, R., Henttonen, H. & Laine, K. 1997: Lemming grazing and structure of a snowbed plant community – a long-term experiment at Kilpisjärvi, Finnish Lapland. – Oikos 79: 155–166.